Construction Procurement Strategy Update

Llandudno

31st January 2014



What's in the 'Pipeline'?

(for Welsh Local Authorities)

Ed Evans



Introduction

The Research Project

Next Steps: Taking the work forward

2013/14 Forward Programme

Consultation



The Research Project

Background

- 'No Turning Back': CEW report October 2010
- Endorsement by Welsh Government Minister for Finance
- Construction Procurement Strategy Steering Group (CPSSG) February 2011
- Phase 1 2011/12 LA forward programme
- Phase 2 2012/13 LA forward programme



Phase 1

August 2011 start

2011/12 LA Capital Programme

Council Websites



Phase 1: Key findings

- £860m LA Capital Programme 2011/12
- £400m 2012/13, £200m 2013/14-lack of confidence re: funding
- Very different layouts across the 22 LA's
- Large variety of funding sources only 20% (£174m) un-hypothecated



Phase 1: Supplier Opportunities

Works values - net of client, legal, land, design costs

- Value of work for private sector net of LAs own design/construction capacity
- Frameworks may be in place



Phase 1: Other findings

- WG Capital c £1.2bn pa 2012/13 2013/14
 - £20m Local Government

- most LA funding from other WG portfolios
- e.g schools, regeneration, transport and housing
- LA Capital Programme > 50% total Welsh public sector



Phase 1: Way Forward

- Report to Steering Group in December 2011
- Sector approach for each LA basis of future collation of programmes
- Work with WLGA to approach LAs for 2012/13 programmes
- Research frameworks that support LA capital programmes
- Emerging Wales Infrastructure Investment Plan



Phase 1: Sectors

- Education
- Social Care
- Highways/Transport
- Environment
- Regeneration

- Housing
- Property / Buildings
- Parks / Leisure
- Plant / Vehicles
- Other

Phase 2: 2012/13 Forward Programmes

- Request from WLGA to each LA
- Dedicated e-mail address <u>capitalprogrammes@cewales.org.uk</u>
- Report to Council In Q4 2011/12 (as part of budget setting exercise)
- Only information in public domain
- Quick, accurate response from virtually all 22 LAs



Phase 2: 2012/13 Outputs

Individual LA programmes in sector format

All–Wales sector programmes

- 2012/13 2015/16 summary capital programme
- Sector summary table for each year 2012/13-2015/16



Phase 2: Capital Programme Overview

	12/13	13/14	14/15	15/16	Notes 12/13
Anglesey	26.0	11.4	9.4	-	
Blaenau Gwent	4.8	4.4	-	-	
Bridgend	47.0	23.8	17.7	19.8	Programme shown to 21/22
Caerphilly	16.7	12.1	9.1	-	
Cardiff	125.8	108.9	103.8	90.8	Programme shows 16/17
Carmarthen	52.3	46.1	47.8	-	
Ceredigion	16.6	10.3	9.2	-	
Conwy	26.9	20.4	2.0	-	
Denbighshire	33.7	9.2	6.1	-	
Flintshire	23.8	10.0	9.2	9.2	Programme shown to 21/22
Gwynedd	48.9	30.1	23.3	-	
Merthyr Tydfil	15.1	4.2	5.5	5.5	Programme shown to 19/20
Monmouthshire	31.4	13.1	10.0	8.9	
Neath Port Talbot	61.4	42.5	21.1	-	
Newport	17.1				
Pembrokeshire	49.5	-	-	-	
Powys	69.0	42.3	42.0	40.0	
RCT	63.5	38.0	21.9	-	
Swansea	43.8	42.9	22.9	28.4	
Torfaen	16.6	10.8	12.2	-	
Vale of Glamorgan	29.0	45.2	39.7	29.1	Programme shows 16/17
Wrexham	30.1	19.0	7.8	10.6	
TOTAL	849.0	544.7	420.7	242.3	





Phase 2: Summary Booklets (2012/13 – 2015/16)

- Sector Programmes
- Regional Programmes
 - different time horizons of individual LA programmes in public domain
- different degrees of detail for each LA
- different funding certainty for later years (Education, Housing, Regeneration, Highways/ Transport)



Phase 2: Improved Visibility of Programme: Benefits

Suppliers: better understanding of work streams

Clients: opportunities for collaboration

• Funders: highlights problems/inconsistencies




Research Report

Published in July 2013

Summarised the research

Set out the way forward –
 'Next Steps'





Next Steps: Taking the Work Forward

- Annual updates
- Seek improvements in data
- Work closely with WIIP compilers
- Improve accessibility
- Develop the frameworks inventory
- Review other programmes



Annual updates

- Produce 2013/14 forward programme "booklet"
- Seek LA's assistance, with them coding the programmes to sectors
- Request data earlier (March)
- Carry out consultation exercise and incorporate results into roll forward



Seek data improvements

Liaise with WLGA/LAs to obtain:-

- Minimum of 3 year forward programme from each LA

 Breakdown of capital budget into projects/programmes



WIIP Liaison

- Liaise to ensure our work complements the WIIP
- Discuss the potential improvements to WIIP/LA sectors, data sets
- Identify gaps in current visibility and agree way forward
- Use WIIP communication network to assist development of CPSSG programme



Accessibility of programmes

- Review arrangements for holding programmes on Websites
- Ensure information is cross-referenced

Develop accessibility of a "family" of programmes



Framework inventory

- Complete missing information for frameworks already identified
- Add frameworks awarded over past 12 months
- Review responsibilities for future updates

Other programmes

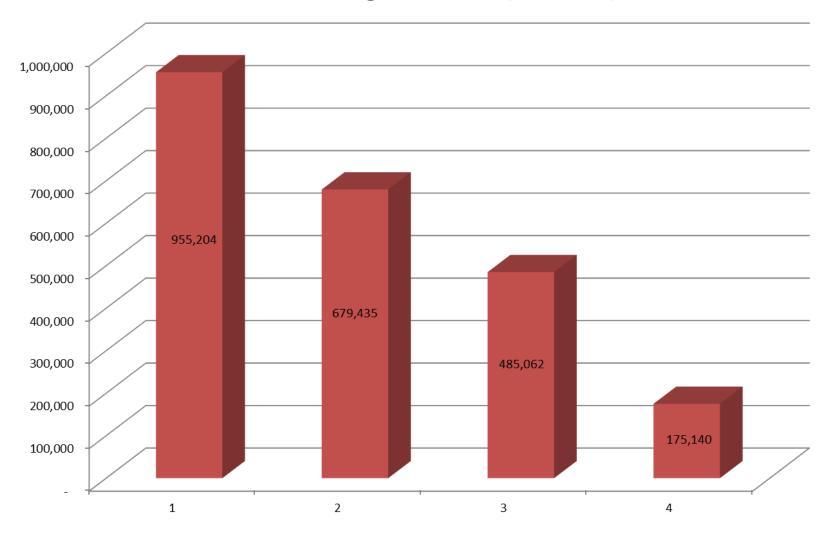
- Develop future composite programme arrangements for areas identified for CPSSG from "gap analysis" re: WIIP ambitions
- Liaise with sector representatives re: developing a Housing programme for Stock Transfer companies

2013/14 Forward Programme

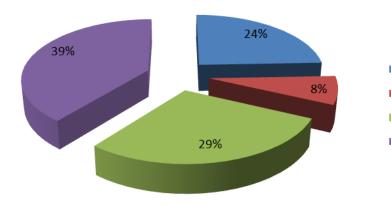
Headlines

- 4 year visible programme = £2.29bn
- 2013/14 annual programme = £955m
- Education = £255m
- Housing = £234m
- Highways = £157m

Total Forward Programme: 2013/14 - 2016/17



Programme by Region 2013-14 Total = £955m



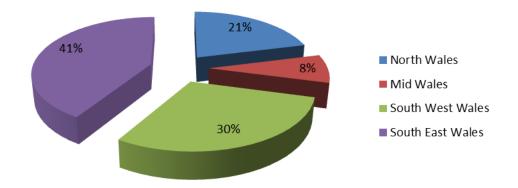
■ North Wales

■ Mid Wales

■ South West Wales

■ South East Wales

Programme by Region 2013/14 - 2016/17 Total = £2295m





Forward Visibility Trends

	Yr 1	Yr 2	Yr3
2013/14 programme	100	71	51
2012/13 programme	100	64	49
2011/12 programme	100	54	34



Forward Visibility Major Sectors

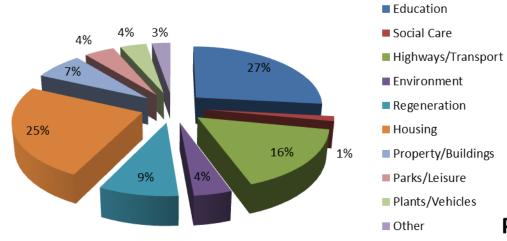
Year 3 (2015/16) as % of Year 1 (2013/14)

- Education 78%
- Housing 58%
- Regeneration 50%
- Highways 26%

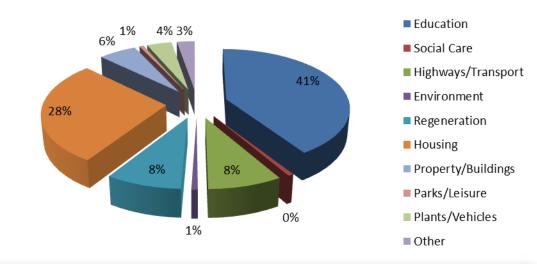
Education + Housing = 69% of total in 2015/16 (only 49% of 2013/14 total)



Programme by Sector 2013/14 Total = £955m

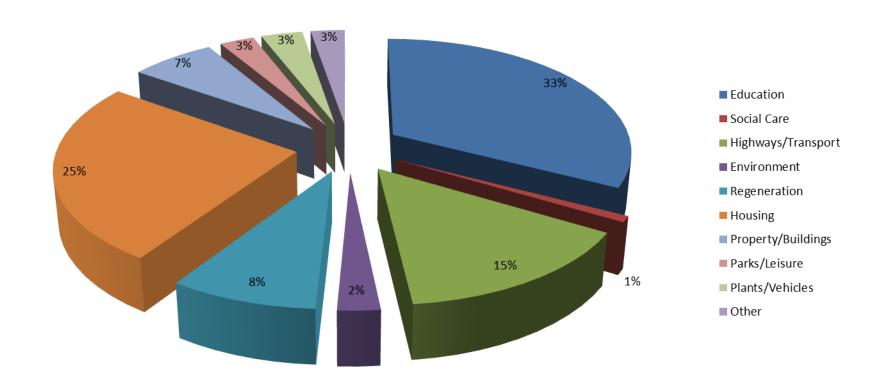


Programme by Sector 2015/16 Total £485m

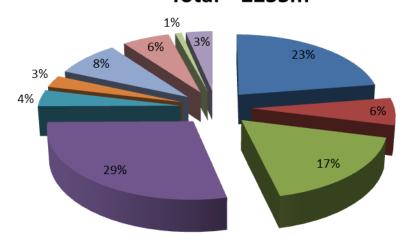




Programme by Sector 2013/14 - 2016/17 Total = £2295m

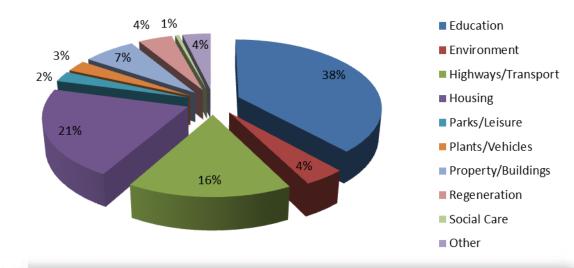


North Wales by Sector 2013/14 Total = £233m



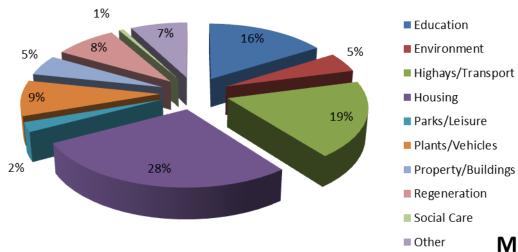


North Wales by Sector 2013/14 - 2016/17 Total = £483m

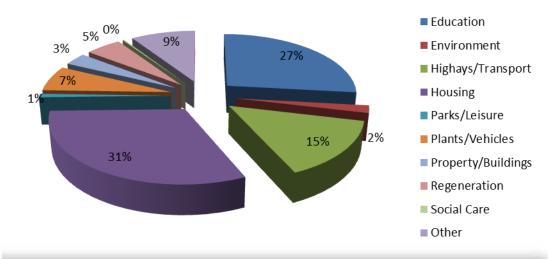




Mid Wales by Sector 2013/14 Total = £72m

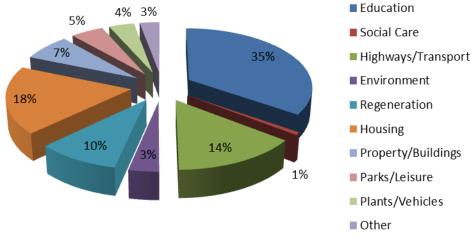


Mid Wales by Sector 2013/14 - 2016/17 Total = £185m

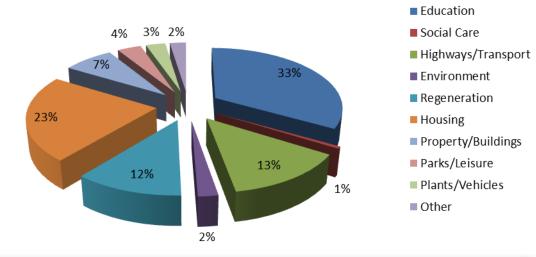




South East by Sector 2013/14 Total = 375m

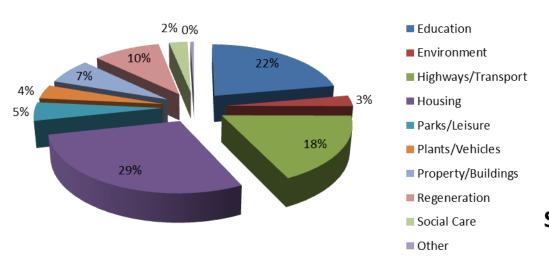


South East by Sector 2013/14 -2016/17 Total = £946m

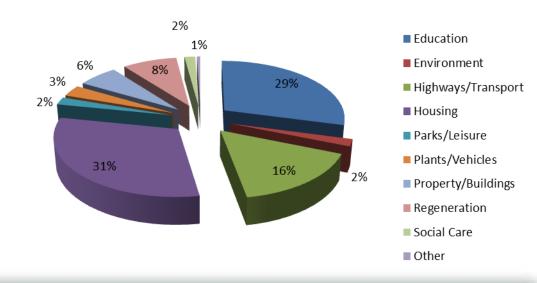




South West by Sector 2013/14 Total = £275m



South West by Sector 2013/14 - 2016/17 Total = £680m





Sector Summary – All Wales 2013/14 – 2016/17

Sector Summary	2013/14	2014/15	2015/16	2016/17	Total
	(£'000)	(£'000)	(£'000)	(£'000)	(£'000)
Education	255,152	221,427	198,249	73,852	748,680
Social Care	12,569	3,688	3,173	265	19,695
Highways/Transport	157,351	124,158	40,374	18,006	339,889
Environment	39,395	11,937	3,460	1,867	56,659
Regeneration	82,576	69,475	41,178	3,098	196,327
Housing	234,468	157,068	136,410	56,459	584,405
Property/Buildings	68,695	40,105	27,753	15,188	151,741
Parks/Leisure	42,419	15,483	3,187	865	61,954
Plants/Vehicles	37,017	17,122	18,186	2,009	74,334
Other	25,562	18,972	13,092	3,531	61,157
Total	955,204	679,435	485,062	175,140	2,294,841



North Wales by Sector: 2013/14 – 2016/17

North Wales	2013/14	2014/15	2015/16	2016/17	Total
	£'000	£'000	£'000	£'000	£'000
Education	52,484	45,023	70,718	17,184	185,409
Environment	14,907	3,449	935	285	19,576
Highways/Transport	40,700	28,406	4,540	2,685	76,331
Housing	66,357	13,078	12,229	9,486	101,150
Parks/Leisure	9,048	2,149	882	125	12,204
Plants/Vehicles	6,538	2,920	3,673	-	13,131
Property/Buildings	19,286	7,316	5,098	1,595	33,295
Regeneration	13,986	5,135	2,026	327	21,474
Social Care	1,914	250	250	250	2,664
Other	7,805	4,667	3,731	1,675	17,878
North Totals	233,025	112,393	104,082	33,612	483,112



Mid Wales by Sector 2013/14 – 2016/17

	2013/14 £'000	2014/15 £'000	2015/16 £'000	2016/17 £'000	Total £'000
Education	11,481	14,898	23,110	-	49,489
Environment	3,474	66	50	-	3,590
Highays/Transport	13,360	10,665	3,020	-	27,045
Housing	19,895	19,122	18,791	-	57,808
Parks/Leisure	1,677	15	15	-	1,707
Plants/Vehicles	6,200	3,000	3,000	-	12,200
Property/Buildings	3,600	1,597	830	-	6,027
Regeneration	5,969	2,667	855	-	9,491
Social Care	473	-	-	-	473
Other	5,472	5,886	5,732	_	17,090
Mid Total	71,601	57,916	55,403		184,920



South East by Sector: 2013/14 – 2016/17

	2013/14 £'000	2014/15 £'000	2015/16 £'000	2016/17 £'000	Total £'000
Education	130,088	85,958	70,026	29,192	315,264
Social Care	2,765	1,529	1,073	15	5,382
Highways/Transport	54,263	42,178	18,434	12,041	126,915
Environment	13,009	5,445	1,415	310	20,179
Regeneration	35,738	39,468	30,852	2,771	108,829
Housing	69,011	50,920	53,478	41,773	215,182
Property/Buildings	27,040	21,127	13,007	9,593	70,767
Parks/Leisure	18,238	12,981	1,615	740	33,574
Plants/Vehicles	14,095	3,821	7,566	2,009	27,491
Other	10,877	6,967	3,139	1,856	22,839
SE Total	375,124	270,394	200,605	100,300	946,422



South West by Sector 2013/14 – 2016/17

	2013/14 £'000	2014/15 £'000	2015/16 £'000	2016/17 £'000	Total £'000
Education	61,099	75,548	34,395	27,476	198,518
Environment	8,005	2,977	1,060	1,272	13,314
Highways/Transport	49,028	42,909	14,380	3,280	109,597
Housing	79,205	73,948	51,912	5,200	210,265
Parks/Leisure	13,456	338	675	-	14,469
Plants/Vehicles	10,184	7,381	3,947	-	21,512
Property/Buildings	18,769	10,065	8,818	4,000	41,652
Regeneration	26,883	22,205	7,445	-	56,533
Social Care	7,417	1,909	1,850	-	11,176
Other	1,408	1,452	490	-	3,350
SW Totals	275,454	238,732	124,972	41,228	680,386



Issues for Consultation

- 1. Is this all -Wales local authority programme useful?
- 2. Are the sectors helpful as a means of aggregation?
- 3. Should smaller projects be aggregated for each LA? If so below what value?
- 4. Is a 3 year programme sufficient?
- 5. Are annual updates of the programme sufficient?
- 6. Would sorting into sectors based on Buildings or Civils be more useful?
- 7. How helpful is an inventory of construction frameworks to sit alongside the programme?
- 8. What else would the industry like to see in a forward programme?

