21ST CENTURY SCHOOLS - PROJECT UPDATE





This short report sets out our preliminary findings following a review of cost and design data from primary and secondary school construction projects in Wales funded by the 21st Century Schools programme.

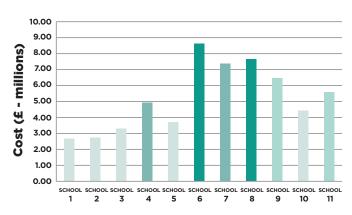
The findings are intended to inform future construction projects of optimal cost benchmarks.

A total of 11 new primary schools and 7 new secondary schools have been analysed. Data from other pilot projects will be captured in a subsequent report planned for issue in September 2015. This will also include refurbishment and extension projects.

Number of Pupils

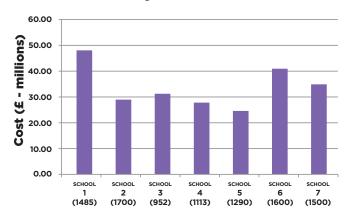


New primary school: total construction cost





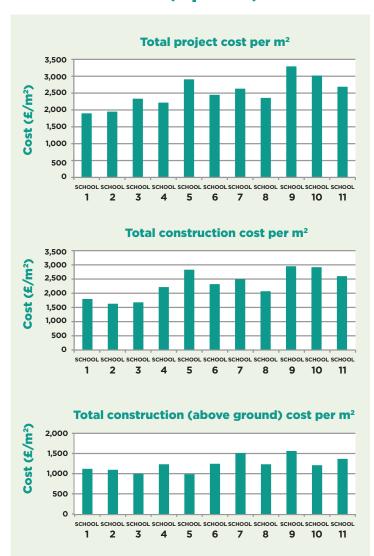
New secondary school: total construction cost



Ysgolion yr 21ain Ganrif 21st Century Schools

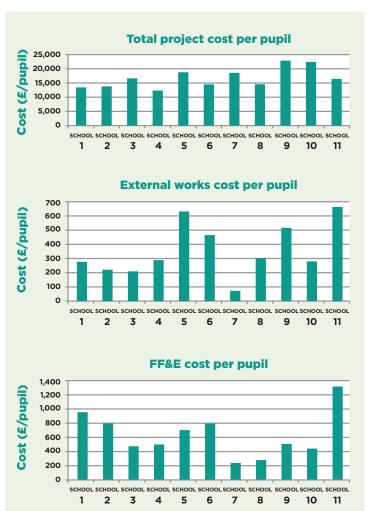


Cost (£ per m²)




Ysgol Nant Talwg | Vale of Glamorgan

Cost (£ per pupil)



ICT cost per pupil

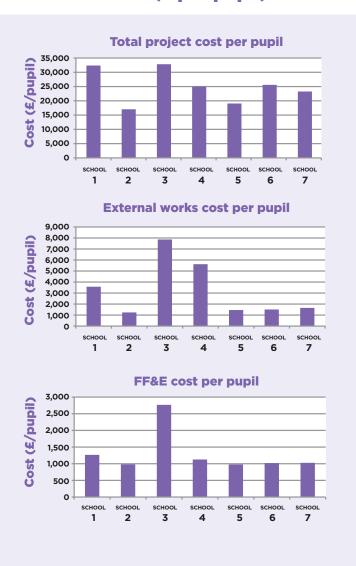


Cost (£ per m²)





Cost (£ per pupil)



ICT cost per pupil





FINDINGS

- Out of an initial sample of 52 pilot projects, data returns have now been made by thirtyfive projects. WG officers have formally contacted individual local authorities to request the remaining information which will be analysed and incorporated into a later report. Data from future projects will be gathered routinely as part of the business case process using the standard template.
- **Total project costs** states the total project investment from both WG and local authority.
- Construction costs (i.e. excluding fees, ICT and FF&E) - show variation although not as significant as total project costs. These are largely due to variances in site specific costs such as abnormal ground condition and external works.
- Above ground construction costs show reasonable levels of consistency with an average cost of £1,200/m² for both primary and secondary schools. There are, however, some exceptions to these benchmarks which will require further investigation. Although

- the data collated to date does give some confidence that savings can be achieved.
- Gross floor areas per pupil show a reasonable level of consistency ranging between 5-7m² per pupil within primary schools and 7-13m² per pupil in the secondary sector which again gives some confidence that greater consistency can be delivered in terms of school size.
- External works costs vary significantly between projects and further work will be required to determine the scope of these works and the development of clearer standards and guidelines.
- **FF&E costs per pupil** variations are also considerable and will require further investigation.
- ICT costs per pupil where costs have been provided, the variations are considerable.
 This reflects many factors including the LEA approach to ICT as an enabler of the curriculum. This will require further investigation if this cost is to be optimised.

KEY CONTACTS

Ed Evans, CEWales ed.evans@cewales.org.uk Jane Wade, CEWales jane.wade@cewales.org.uk

Anne Sharp, CEWales anne.sharp@cewales.org.uk



